Britvic Investor Presentation

November 2016









Built a resilient business

Another year of strong financial delivery

Clear strategy that is working

Well positioned to deliver sustained growth





Strong progress delivering our strategic priorities







PROFITABLE GROWTH IN OUR CORE MARKETS

Portfolio delivering against consumer needs



- ✓ Continued share gains, led by low / no sugar portfolio
- ✓ Outstanding carbonates growth
- ✓ More resilient stills performance in H2
- ✓ Successfully innovating into growth segments



- ✓ Share gains in both carbs and stills, led by low/no sugar range
- Ballygowan and Mi Wadi Squash delivering growth through healthy hydration



- Fruit Shoot performing well with the introduction of a large share pack
- ✓ Pressade the fastest growing juice brand





PROFITABLE GROWTH IN OUR CORE MARKETS

Increasing share in growth channels



- ✓ Performing well in challenged grocery channel
- Strong growth in discounters, leisure, licensed and convenience
- ✓ Britvic delivered 32% of total market growth in "immediate refreshment" packs

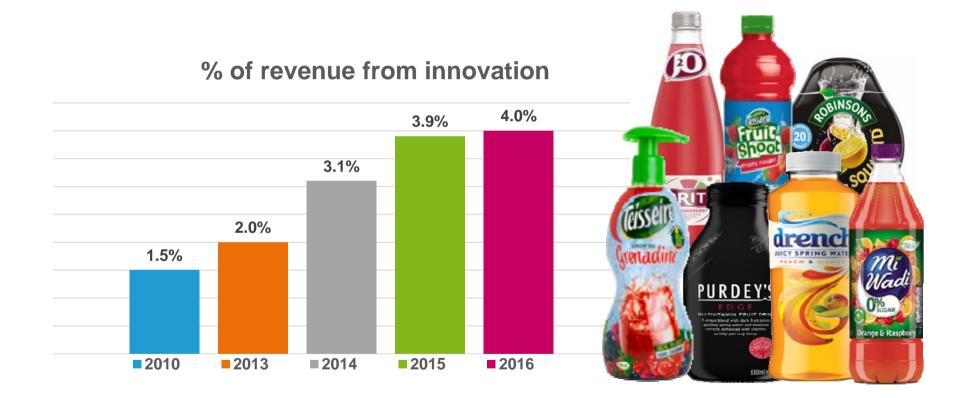


- ✓ Solid growth in grocery
- ✓ Strong performance in convenience and foodservice
- Broad portfolio in licensed delivered a double-digit increase

- ✓ Branded business continued to grow
- ✓ Private label under pressure







• Excludes Brazil and week 53, and on a constant currency basis





Excellent first year in Brazil



INTEGRATION

- ✓ Functional integration completed
- ✓ Talented senior management team retained
- ✓ Commenced centralisation to Sao Paulo
- ✓ Realising group capability

OPERATIONAL DELIVERY

- ✓ Portfolio has gained market share
- ✓ Successfully implemented price increases to recover cost inflation
- ✓ Achieved volume and revenue growth







Fruit Shoot launched in Sao Paulo, positive early signs





- ✓ Leveraging Maguary brand equity
- ✓ Initial focus on Sao Paulo city
- ✓ 4 flavours developed for local market
- ✓ Listed in key retailers 56% distribution
- ✓ Excellent in-store execution & sampling
- ✓ Full marketing campaign underway





Progress on Fruit Shoot in the USA







SINGLE-SERVE

- ✓ 17% share of market maintained
- ✓ Key listing in Pizza Hut secured
- ✓ Some listings impacted by RTM changes

MULTI-PACK

- ✓ Route to market established with ASM
- ✓ On track to achieve 20% distribution target
- Meeting customer innovation expectations
- ✓ Extended distribution beyond initial stores





BUILDING BUSINESS CAPABILITY

Business capability programme on track to deliver substantial benefits

Strong Progress in 2016 transforming our GB Supply Chain

- 2016 was year 1 of a 3 year programme
- Capital Investment in 2016 of £64m
- Minimum 15% cash return confirmed from completion



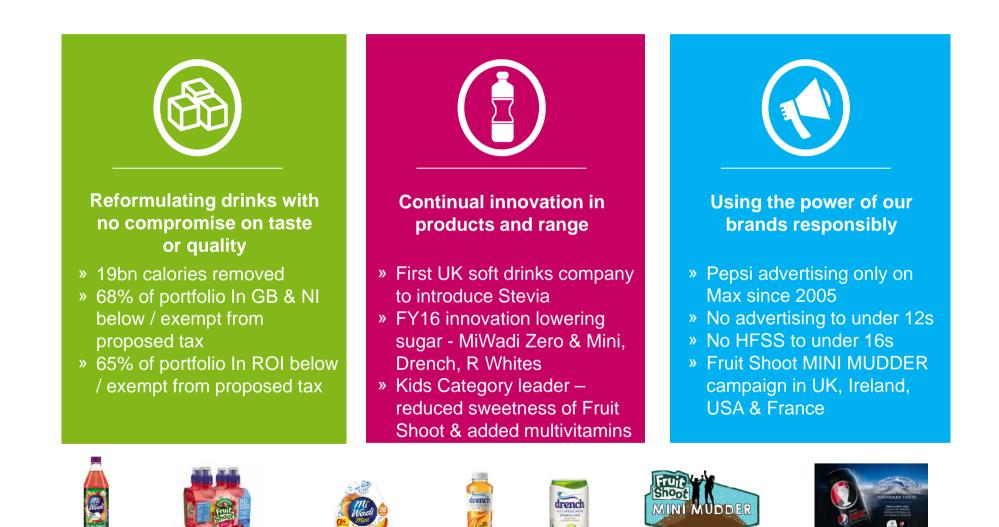






TRUST AND RESPECT

Industry leadership on public health

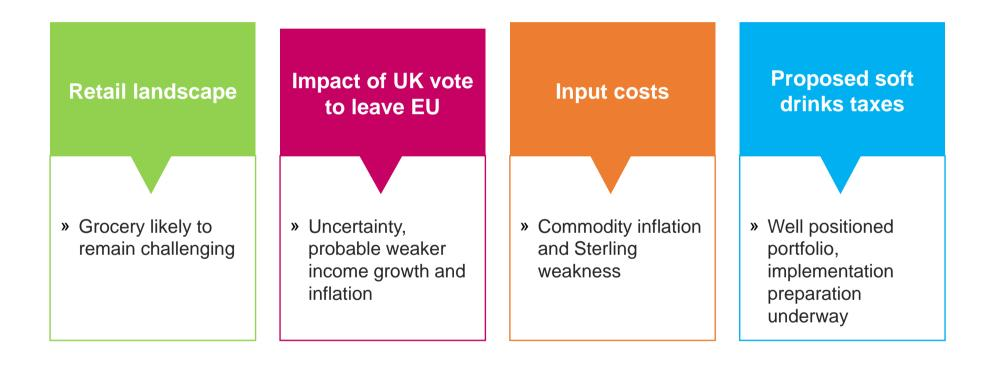


BRITV













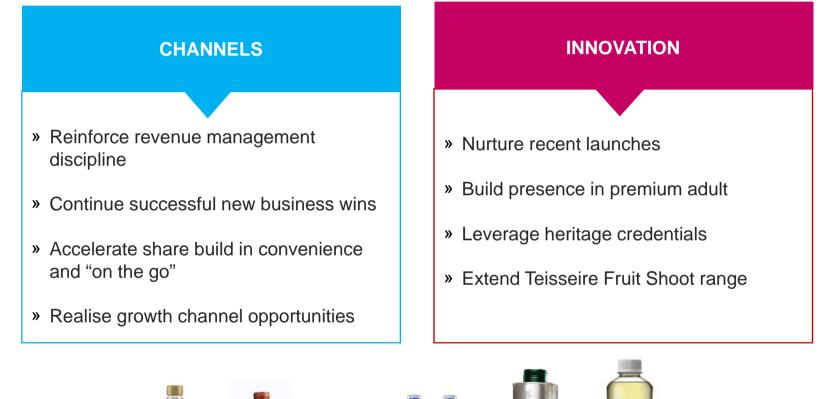






PROFITABLE GROWTH IN OUR CORE MARKETS

Growth will come from revenue management, channel development and innovation









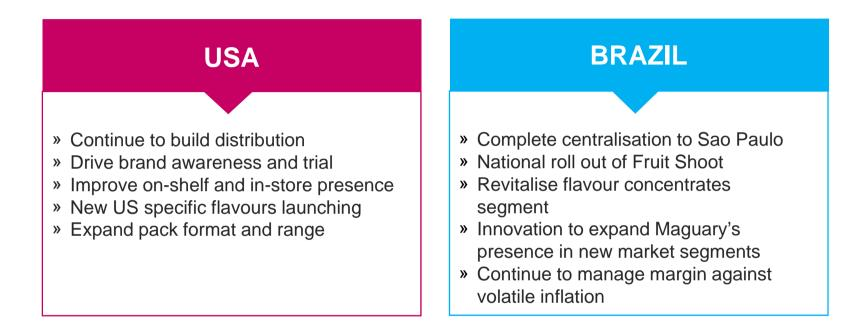








Investing to accelerate our performance in USA and Brazil









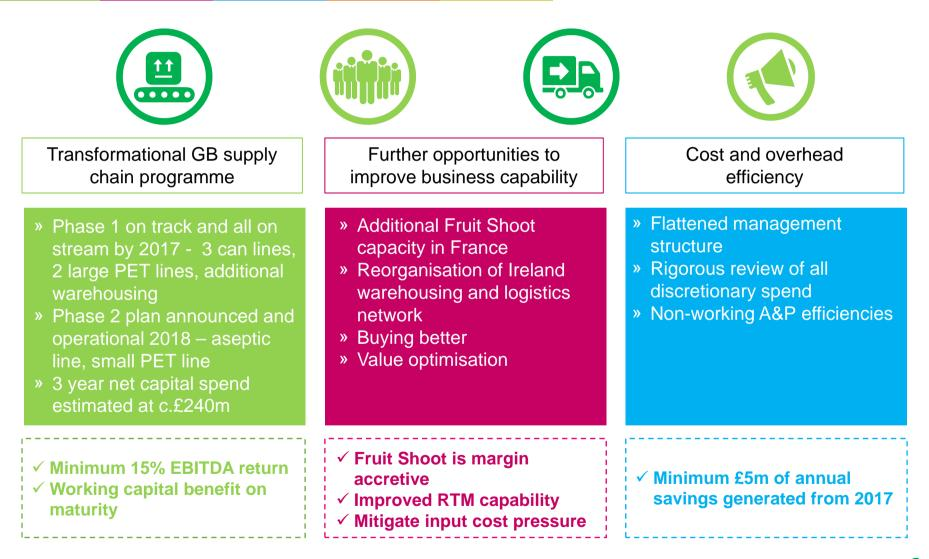






BUILDING BUSINESS CAPABILITY

Extending business capability programme to deliver incremental benefits







TRUST AND RESPECT

Helping consumers who want to make healthier choices

Starting from a base of an industry leading scale low/no sugar portfolio Over two thirds of our GB&I volume already excluded from proposed soft drink taxes



Reformulating drinks with no compromise on taste or quality

- » Continue rolling reformulation programme
- » 19bn calories removed in 3 years



Continual innovation in products and range

- » Extend Teisseire 0% range
- » New Pepsi flavour, only available in Max
- Extend Drench range of flavours and into sparkling variants
- » Potential new Water+ segment entry



Using the power of our brands responsibly

- » MiWadi Zero partnership with Diabetes Ireland charity
- » Support change4life campaign on Robinsons







Summary – a strong performance and confident of future prospects

A strong performance delivered in FY16 in challenging conditions

Well positioned to deal with challenges in F17 and beyond

Attractive future growth drivers

Investing in business capability and delivering margin expansion

Confident of attractive long term prospects whilst delivering in the short term









Market conditions generally remain tough but we are winning

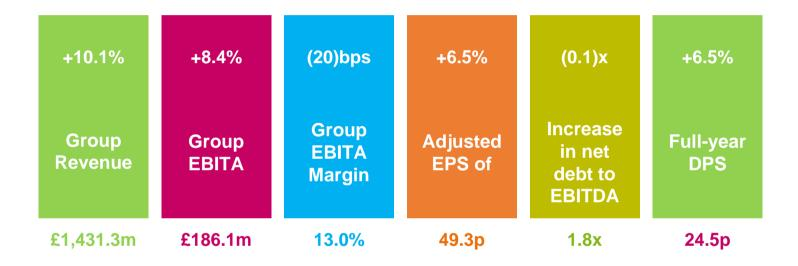


Britvic gained share in every market except in France

Sources: GB – Nielsen Take-Home to 24 Sep, ROI – Nielsen Take-Home to 2 Oct, FRANCE – IRI Take-Home to 18 Sep, Brazil Nielsen Take-Home to 25 Sep






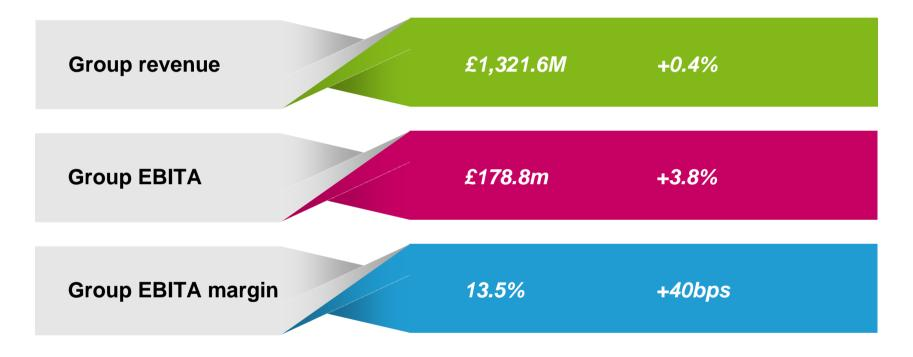


Organic margin increased 40bps

Numbers include Brazil, week 53 and are at actual exchange rate. EBITA is defined as operating profit before exceptional and other items and amortisation. Only amortisation attributable to intangibles on acquisition is added back, in the period this is £7.4m (2015: £2.6m AER). Adjusted earnings per share adds back the amortisation attributable to intangibles on acquisition. The share base is the weighted average number of ordinary shares in issue during the period, excluding shares held by Britvic to satisfy employee share-based incentive programmes.







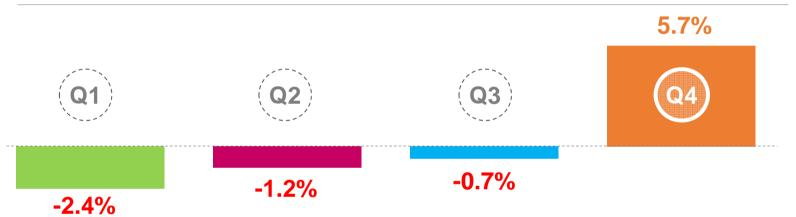
Strong summer performance and enhanced operational leverage driving results

Numbers exclude Brazil, week 53 and are on a constant currency basis. EBITA is defined as operating profit before exceptional and other items and amortisation. Only amortisation attributable to intangibles on acquisition is added back, in the period this is £7.4m (2015: £2.6m AER).





NET REVENUE % VS LY



- Strong summer execution in UK and Ireland
- Improved weather benefitted the market
- Rollout of Subway contract in GB from July
- ✓ More resilient stills performance
- Excludes Brazil and week 53, and on a constant currency basis
- Brazil Q4 revenue £25.6m; week 53 revenue £20.2m





	GB Carbs	GB Stills	France
Volume	4.8%	(5.3)%	(3.1)%
ARP per litre	0.4%	(1.8)%	0.6%
Revenue	5.3%	(7.0)%	(2.5)%
Brand contribution	8.7%	(12.1)%	(3.6)%
Brand margin %	130bps	(260)bps	(30)bps

Note: 2016 numbers are 52 week to enable an accurate comparison to last year





	Ireland	International*	Brazil**	
Volume	3.6%	1.5%	7.8%	_
ARP per litre	(0.4)%	(2.0)%	10.0%	_
Revenue	5.8%	(0.6)%	18.6%	_
Brand contribution	2.6%	(30.4)%	7.2%	_
Brand margin %	(100)bps	(780)bps	(200)bps	_

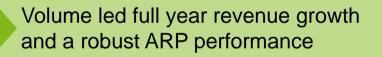
Note: 2016 numbers are 52 week to enable an accurate comparison to last year





Another year of outstanding carbonates performance in GB

Broad portfolio growth led by Pepsi Max, Tango and 7UP Free



Double digit Q4 revenue growth

- ✓ Both volume and ARP in growth
- Subway win and growth in immediate refreshment pack formats
- ✓ Full year market share gains continued



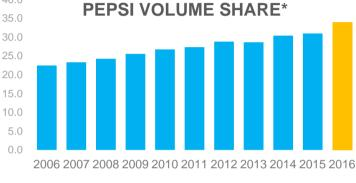
40.0







Making life's everyday moments more enjoyable



*Canadean - Total Cola Market



More resilient GB stills performance

Improved **Robinsons** trajectory: H1 -10.0%, H2 -4.6% Now fully lapped removal of added sugar range

 Flavour range, pack format and channel growth opportunities

Fruit Shoot declined but taking share of category
✓ Added vitamins and reduced sweetness in 2016
✓ Double-digit growth from Hydro flavoured water range

J20 core range in decline in part due to disappointing limited editions

✓ New lower sugar Spritz range in strong growth
 ✓ Trusted GlitterBerry edition returns Christmas 2016







	FY16 £M	FY15 £M	%
Total A&P spend	68.6	71.1	3.5
A&P % revenue	4.9%	5.6%	(70)bps
Non-brand A&P	12.1	9.7	(24.7)
Fixed Supply Chain	95.8	92.6	(3.5)
Selling Costs	124.9	118.6	(5.3)
Overheads & Other Costs	120.6	123.0	2.0
Total fixed cost base	353.4	343.9	(2.8)

2.2% reduction in organic fixed cost base

H2 organic A&P spend in line with last year, Robinson's relaunch in H1 2015

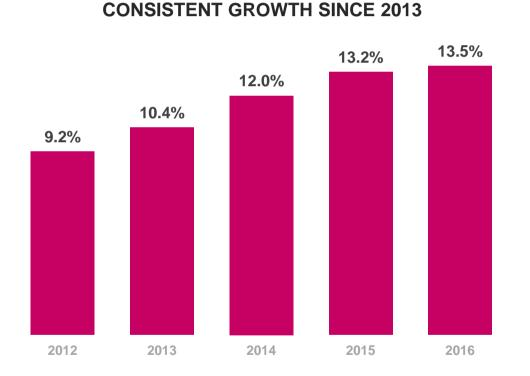
A&P % revenue diluted by Brazil

Note: table numbers include Brazil, converted to 52 week and are at actual exchange rate.





Have delivered continued margin growth since 2013



Clear drivers of future margin growth

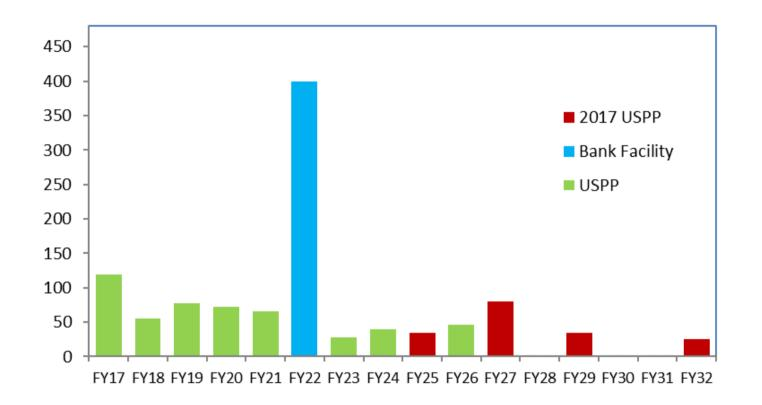


Excludes Brazil and week 53, and on a constant currency basis





A solid financial platform underpinning the strategy



- ✓ Additional £175m private placement funding
- ✓ Maturing 2025 to 2032, Fixed and floating rate
- ✓ Replacing £120m notes maturing early 2017
- ✓ Average coupon of 2.51%

- ✓ £400m revolving credit facility extension to November 2021
- ✓ Circa £958m total debt facilities from Feb 2017
- ✓ 50bps reduction of group coupon rate guidance





Proposed distributor acquisition in Ireland

Overview

Supplies full range of products to pubs, bars and restaurants Serves c.1000 outlets in the East of Ireland and is one of the market leaders in Dublin

Rationale for acquisition

- Will accelerate growth in profitable licensed channel
- Significantly improve access to the fast-growing Dublin market
- Will establish Counterpoint as the #2 business in a consolidating sector
- Significant synergies through combination with Counterpoint

Financials & Legal

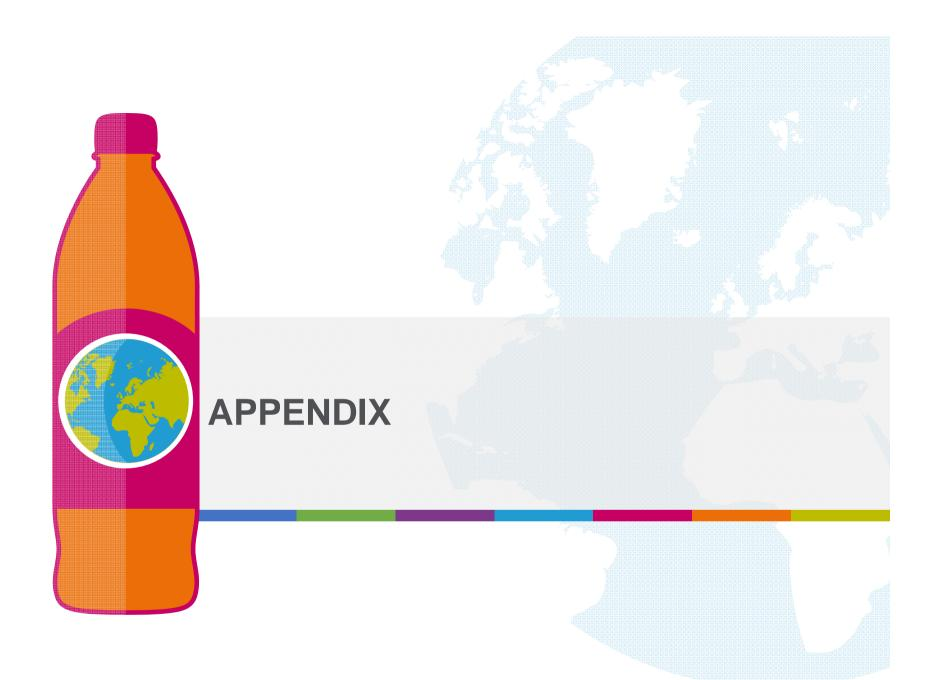
- Acquisition price not material to Britvic
- Price in line with precedent multiples for distributor acquisitions
- EPS accretive from year 1, covers cost of capital in second full year
- Subject to competition approval





Mid-single digit inflation from underlying commodities and f/x	Will seek to mitigate headwinds through revenue management & focus on cost control
Continuing to invest in growth drivers	Margin growth likely to be more constrained in 2017
FY17 capex spend £145m to £155m	Anticipate £10m-£15m cash benefit from property disposals over next 18 months
Year-end debt leverage in middle of stated range	Lower compound interest rate range of 4.5% to 5.0%
Effective tax rate range 22.5% to 23.5%	Committed to progressive dividend policy









GB CARBS	2016	2015	% VAR
Volume	1,264.3	1,206.7	4.8
ARP per litre	47.1p	46.9p	0.4
Revenue	595.7	565.7	5.3
Brand contribution	244.7	225.1	8.7
Brand margin %	41.1%	39.8%	130 bps

GB STILLS	2016	2015	% VAR
Volume	357.6	377.5	(5.3)
ARP per litre	83.7p	85.2p	(1.8)
Revenue	299.2	321.6	(7.0)
Brand contribution	132.8	151.1	(12.1)
Brand margin %	44.4%	47.0%	(260) bps





IRELAND	2016	2015	% AER	% CC
Volume	209.5	202.2	3.6	3.6
ARP per litre	51.1p	49.7p	2.8	(0.4)
Revenue	131.7	120.4	9.4	5.8
Brand contribution	47.2	44.2	6.8	2.6
Brand margin %	35.8%	36.7%	(90) bps	(100) bps

INTERNATIONAL	2016	2015	% AER	% CC
Volume	41.9	41.3	1.5	1.5
ARP per litre	120.5p	126.2p	(4.5)	(6.7)
Revenue	50.5	52.1	(3.1)	(5.3)
Brand contribution	9.6	16.9	(43.2)	(44.2)
Brand margin %	19.0%	32.4%	(1,340) bps	(1,330) bps





BRAZIL	2016	2015	% AER	% CC
Volume	184.6			
ARP per litre	48.5p			
Revenue	89.5			
Brand contribution	17.5			
Brand margin %	19.6%			





	2016	2015
EBIT	178.7	169.0
Depreciation and amortisation	51.4	42.1
EBITDA	230.1	211.1
Working capital	(25.8)	10.3
Capital spend	(121.9)	(60.9)
Pension contributions	(21.6)	(21.6)
Other spend	(49.9)	(49.6)
Underlying free cash flow	10.9	89.3
Dividends	(60.9)	(52.9)
Underlying adjusted net debt	(416.4)	(351.7)
Net debt to EBITDA ratio	1.8x	1.7x





Item	£m
Brazil integration	5.2
Closure of operations in India	2.4
Gain on disposal of property	(3.2)
Strategic restructuring costs	9.0
Fair value gains	(11.3)
Unwind of discount on deferred consideration	3.3
Debt repayment charge	0.6
Total	6.0





ADR	ls give a	ccess to	cross-bo	order mai	rket
linui	iditv				

- Cost effective and convenient to own
- Quoted in U\$D
- Dividends paid in U\$D
- Symbol BTVCY
- CUSIP 111190104
- Ratio 1ADR = 2 ORD
- Underlying SEDOL : BON8QD5
- Underlying ISIN : GB00B0N8QD54
 - Depositary : BNY MELLON





