

BRITVIC PLC PRELIMINARY RESULTS 2018

29 NOV 2018





LONDON

PURDEY'S

elle

Britvil

000

<u>BRIT</u>VIČ

Delivering on our strategic priorities

BRITVIC PLC PRELIMINARY RESULTS 2018

2018 – STRONG PROGRESS DELIVERING OUR STRATEGIC PRIORITIES

<u>ΒRITVΙČ</u>



ROBINSONS INNOVATION IS DRIVING REVENUE AND CATEGORY GROWTH

BRITVIČ

entrants

incremental

77% of 'Creations' sales are

GENERATE PROFITABLE GROWTH IN OUR CORE MARKETS



- Headroom to grow by increasing awareness and growing distribution
 - Squash the #1 beneficiary from consumers switching post SDIL**
- home'
- Low sugar, healthy hydration

J20 RETURNED TO GROWTH, FRUIT SHOOT DECLINED IN A COMPETITIVE MARKET

BRITVIČ



GENERATE PROFITABLE GROWTH IN OUR CORE MARKETS



- New packaging across both core and Spritz ranges
- Spritz in strong value growth and further distribution to realise
- Successful multi-channel "Find Your Mojo" marketing campaign
- Underpinned by increased Feature & Display and optimising promotional strategy



- Core range declined due to increased competitive pressure and changes to promotional plan to drive longer-term value
- New "Juiced" and "Hydro" ranges in growth and broadening brand appeal
- "Juiced" schools compliant, no artificial flavour or colours



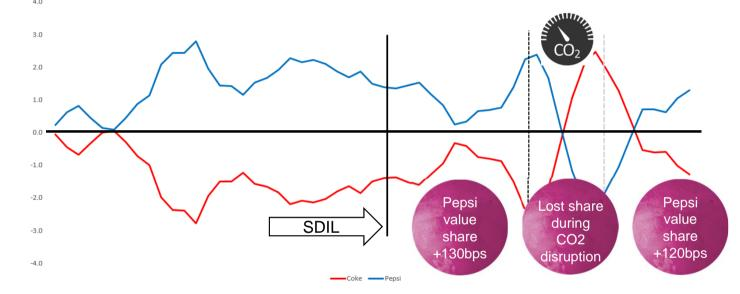
PEPSI HAS GAINED SHARE SINCE THE INTRODUCTION OF THE SOFT DRINKS LEVY



GENERATE PROFITABLE GROWTH IN OUR CORE MARKETS

Value excluding Levy | Share Change (pt) | Total Coverage | Rolling 4w vs YA





- Modest cola category volume decline since introduction of SDIL
- Promotional activity scaled back in response to disruption from CO2 shortage
- Transparent approach of "price on top" for added sugar is working
- ► To encourage switch into no sugar
- 61% of consumers prefer taste of MAX
- Pepsi MAX generated more incremental value than any other cola variant in 2018

- Continued share gain momentum
- Confident in long-term prospects

CHALLENGING MARKET IN FRANCE, ANOTHER STRONG PERFORMANCE IN IRELAND



GENERATE PROFITABLE GROWTH IN OUR CORE MARKETS





IRELAND

- Focus on revenue management realised significant benefit and market share gains
- Portfolio of leading low and no sugar brands benefitting from introduction of sugar sweetened drinks tax (SSDT)
- Strong growth in water category due to prolonged period of hot weather

FRANCE

- Poor weather was a drag on the syrups category, which is particularly weather sensitive
- Intense competitive pressure in kids' category impacted Fruit Shoot
- Pressade continued to grow and outperform the market

ROBUST PERFORMANCE IN BRAZIL, INTERNATIONAL BUSINESS UNIT RECOVERY IN H2



REALISE GLOBAL OPPORTUNITIES









BRITVIČ

BRAZIL

- Bela Ischia synergies ahead of plan
- Innovation to broaden appeal of dilutes
- Some signs of macro improvement

USA

- Increased range, shelf space and new retail listings won for multipack
- Incremental growth driven by Hydro variant
- LEC distributor agreements secured

BENELUX

- Teisseire gained market share
- Continued delivery of revenue management benefits

TRAVEL & EXPORT

- New travel sector listings recently secured
- LEC launched in selected cities
- Loss of Monarch airlines contract absorbed

INVESTMENT IN BRITVIC INNOVATION DELIVERED A RECORD CONTRIBUTION IN 2018

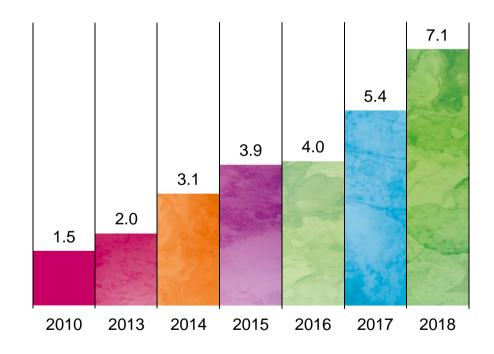


GENERATE PROFITABLE GROWTH IN OUR CORE MARKETS

- Since 2013 we have invested in innovation to realise category & channel growth opportunities:
 - A more healthy portfolio, moving ahead of the market on reformulation
 - Extend portfolio through premium offerings
 - Leverage our core brands into new occasions through different
 pack formats
 - Invest in emerging, fast-growing categories that offer long-term growth potential

% OF TOTAL REVENUE FROM OWNED-BRAND INNOVATION

BRITVIČ



Innovation - Launch year + 3 years, only owned-brand innovation measured on total group revenue

COMMITTED TO BUILDING TRUST AND RESPECT

BRITVIČ



BUILD TRUST AND RESPECT IN OUR COMMUNITIES



BRITVIČ

Mathew Dunn – Chief Financial Officer

A strong financial performance

REFRESHD

PBERRY & APPLE

Lipton

Lemon

PURDEY'S

BRITVIC PLC PRELIMINARY RESULTS 2018

A STRONG FINANCIAL PERFORMANCE

ΒRITVIČ

Metric		Reported %	Organic* %
Revenue	£1,503.6m	+5.1%	+2.7%
Adjusted EBIT	£206.0m	+5.4%	+4.0%
Adjusted EBIT Margin	13.7%	-	+10bps
Adjusted EPS	56.3p	+6.4%	-
DPS	28.2p	+6.4%	-
Adjusted Net Debt/EBITDA	2.2x	2.0x	(0.2)x



Adjusted EBIT is a non-GAAP measure and is defined as operating profit before adjusting items. Adjusted EBIT margin is Adjusted EBIT as a proportion of group revenue. Adjusted earnings per share is a non-GAAP measure calculated by dividing adjusted earnings by the average number of shares during the period. Adjusted earnings is defined as the profit/(loss) attributable to ordinary equity shareholders before adjusting items. Average number of shares during the period is defined as the weighted average number of ordinary shares outstanding during the period excluding any own shares held by Britvic that are used to satisfy various employee share-based incentive programmes. The weighted average number of ordinary shares in issue for adjusted earnings per share for the period was 263.6m (2017: 262.9m).

* Organic adjusts for the impact of Bela Ischia, SDIL/SSDT and constant currency

BRITVIČ VALUE AHEAD OF VOLUME GROWTH IN EUROPEAN MARKETS, BRAZIL IMPROVEMENT IN Q4







	Market Volume	+2.6%		+7.6%		(2.1)%	+0.4%	
	FY	E		Ex-Levy +5.7%	+10.8%	Ex-Levy +9.4%	0.0%	(0.1)%
Q4	Market Volume	+7.7%		+12.9%		+4.2%	+2.7%	
	Market Value	+14.8%	Ex-Levy +12.4%	+18.6%	Ex-Levy +15.1%	+8.5%	+3.0%	

GB take-home market data is supplied by Nielsen and runs to 29 September 2018. ROI take-home market data is supplied by Nielsen and runs to 9 September 2018. French market data is supplied by IRI and runs to 16 September 2018. Brazil concentrates market data is supplied by Nielsen and runs to 30 September 2018

BRITVIC PLC PRELIMINARY RESULTS 2018

STRONG PERFORMANCE ACROSS GB PORTFOLIO

BRITVIČ

	GB Carbs ex-SDIL	GB Stills ex-SDIL	Total GB ex-SDIL
Volume	+1.0%	+2.9%	+1.4%
ARP per litre	+3.9%	+1.2%	+3.0%
Revenue	+4.9%	+4.2%	+4.4%
Brand contribution	+7.4%	+4.1%	+5.9%
Brand margin %	+100 bps	0 bps	+70 bps



CARBS

- ▶ H2 disrupted by CO₂ shortage, now fully recovered.
- Growth led by low/no sugar portfolio
- Price realisation benefit from new promotional price points and positive mix driving margin

STILLS

- Stills category benefiting from introduction of SDIL and consumers switching
- Robinsons & J20 in strong growth
- Margin flat due to promotional mix, A&P and COGS inflation

All numbers quoted are on an organic basis

DECLINE IN FRANCE REVENUE PRIMARILY PRIVATE LABEL, IRELAND GROWTH LED BY LOW/NO SUGAR PORTFOLIO

	France	Ireland
Volume	(6.4)%	+2.2%
ARP per litre	+0.8%	+4.4%
Revenue	(5.7)%	+8.3%
Brand contribution	(2.2)%	+13.3%
Brand margin %	+110 bps	+150 bps



FRANCE

- Contribution impact limited as majority of revenue decline from private label contracts
- Branded syrups decline primarily due to poor weather
- Fruit Shoot declined in face of intense competition
- Pressade continued to deliver strong growth

IRELAND

- Positive pack mix and successful revenue management generated strong price realisation
- Growth across the portfolio, led by low/no sugar brands
- Counterpoint wholesale business benefiting from acquisition of East Coast



FULL YEAR GROWTH IN BRAZIL AND INTERNATIONAL WITH SIGNIFICANTLY IMPROVED H2

	Brazil organic	International
Volume	+0.6%	+5.5%
ARP per litre	+0.2%	(0.5)%
Revenue	+0.8%	+4.9%
Brand contribution	+11.4%	+29.5%
Brand margin %	+200 bps	+390 bps



BRAZIL

- Volume and pricing robust in difficult macro
- Lower cost of goods and A&P spend benefiting margin
- Bela Ischia synergies ahead of guidance

INTERNATIONAL

- 14.6% revenue growth in second half, following 6.5% decline in H1
- Roll-out of LEC in targeted cities
- Margin growth reflects mix and lower A&P spend

OVERHEADS UP DUE TO: DEPRECIATION, CO-PACKING AND BAD DEBT

% Organic

	FY 18	Constant Exchange Rate
Total A&P spend	65.6	0.5
A&P as a % of revenue	4.6%	(20) bps
Non-brand A&P	11.2	(12.0)
Fixed Supply Chain	113.7	(14.6)
Selling Costs	79.5	(0.1)
Overheads & Other Costs	131.4	(6.9)
Total fixed cost base	335.8	(7.7)

- ► A&P investment broadly flat
- Increase In fixed supply chain costs due to Incremental BCP depreciation and co-packing costs for innovation
- Invested in outlet execution, resulting in increased direct selling costs
- Customer bad debt included in Overheads & Other costs





£10.5M IMPROVEMENT IN FREE CASH FLOW GENERATION, SIGNIFICANT STEP-UP FROM 2019 BRITVIČ

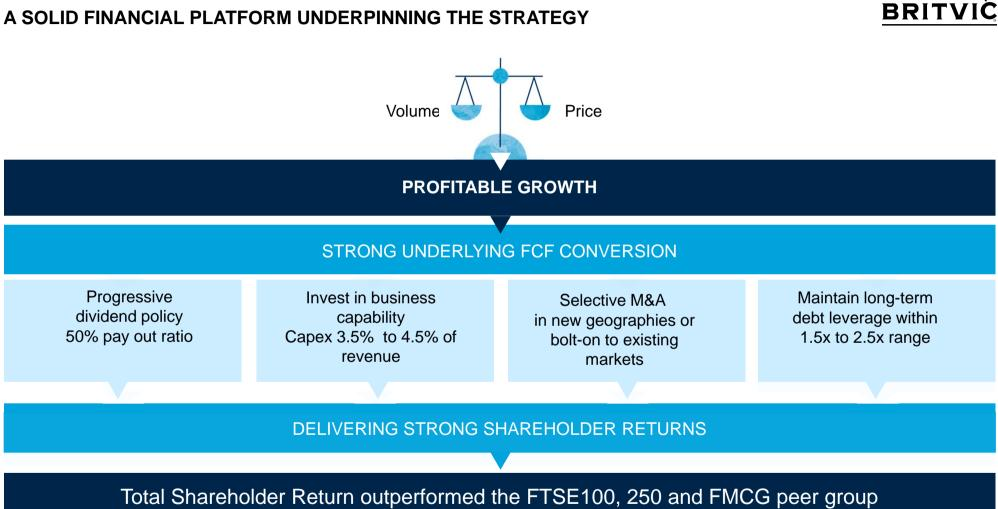
	2018 £m	2017 £m
Adjusted EBIT	206.0	195.5
Depreciation	44.8	40.3
Amortisation (non-acq related)	7.4	8.3
Adjusted loss on disposal of PPE	1.4	2.0
Adjusted EBITDA	259.6	246.1
Adjusted working capital	15.5	26.0
Capital spend	(143.5)	(146.7)
Pension contributions	(22.1)	(22.1)
Interest and finance costs	(19.0)	(19.5)
Adjusted income tax paid	(28.1)	(31.7)
Share based payments	5.6	6.3
Issue of shares	1.0	0.7
Purchase of own shares	(3.1)	(5.3)
Other	(0.9)	0.7
Adjusted free cash flow	65.0	54.5

2018

- Capital spend of £143.5m as BCP comes to an end
- £38.4m outflow related to EBBA and East Coast acquisitions
- Working capital impacted by shift of GB carbonates sales to end-August / Sep and payment date falling in F18

2019 onwards

- Capital falling towards guidance range of 3.5% to 4.5% of revenue
- BCP benefits fully realised from 2020
- Significant step-up in FCF prospects



BRITVIC PLC PRELIMINARY RESULTS 2018

OTHER ITEMS

2019 GUIDANCE

- Anticipate low-single digit cost inflation
- Interest charge in range of £20m to £21m
- Lowering EFT range to 21% to 22%
- Capex £70m to £80m
- Net Debt to EBITDA range of 2.0-2.2X
- Adjusting items, excluding amortisation, of £25m to £30m
- Inventory levels may be higher at half year to support Brexit contingency planning

FUNDING PLATFORM

- £77m of 2007 USPP debt repayable Feb 2019
- Will be repaid from current banking facilities
- Strong financial platform provided by the £400m RCF and £623m (at contracted rates) of long-term USPP debt funding

TRADING UPDATES

- Quarterly update to be simplified
- Support focus on long-term strategic goals
- Comprehensive interim and full year updates
- Innovation definition to be reviewed

BRITVIČ

Simon Litherland – Chief Executive Officer

Bela Ischia

GOIABA

Clear priorities for 2019

BRITVIC PLC PRELIMINARY RESULTS 2018

OUR STRATEGY HAS CONTINUED TO DELIVER STRONG SHAREHOLDER RETURNS

BRITVIČ



* Excludes the impact of IFRS15

BRITVIC PLC PRELIMINARY RESULTS 2018 23

BUSINESS CAPABILITY PROGRAMME MAKING GOOD PROGRESS, COMPLETES LATE 2019

ACHIEVED 2016 TO-DATE

- 3 x new PET lines and 3 x new can lines already delivering benefits
- New on-site warehousing completed Leeds & London
- Major groundworks at Rugby undertaken, transforming site footprint whilst remaining fully operational
- Environmental benefits less power, water and packaging



FINAL PHASE COMPLETE LATE 2019

- Installation of 3 x PET and 1 x Aseptic line completed late 2019
- New automated warehouse at Rugby fully operational
- New Combined Heat & Power plant will deliver lower cost and environmental benefits
- Norwich site closes Q4



A net £240m investment, generating a 15% EBITDA return



THE BUSINESS CAPABILITY PROGRAMME – A PLATFORM FOR GROWTH



INCREASED CAPACITY

> 330 ml can and

PACK ONLY TO BE SOLD

1.5L PET

MEET DEMAND

PACK FLEXIBILITY

- > 250ml can and 375ml PET
- ▶ 1.25 and 3 litre PET

ACCESS GROWTH CHANNELS

LIQUID CAPABILITY

- Improved pasteurisation
- New preservative-free brands

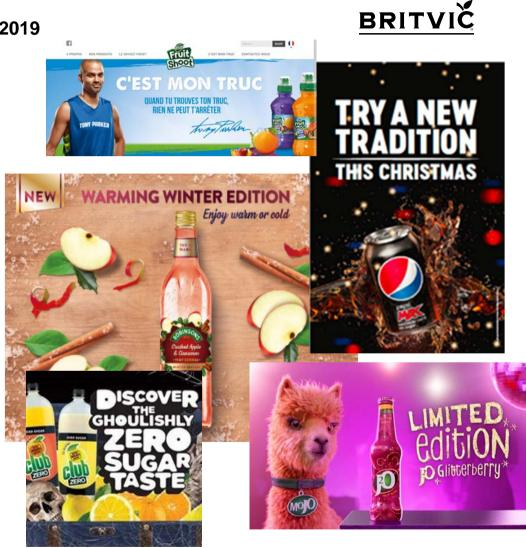




EXCITING INNOVATION AND MARKETING CAMPAIGNS IN 2019



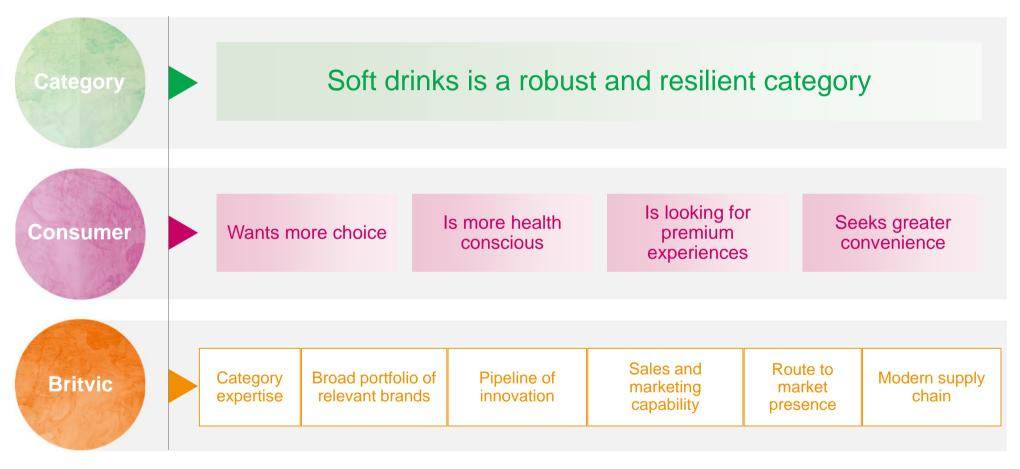




BRITVIC PLC PRELIMINARY RESULTS 2018

CONFIDENT OF FUTURE GROWTH

BRITVIČ



BRITVIC PLC PRELIMINARY RESULTS 2018





BRITVIC PLC PRELIMINARY RESULTS 2018

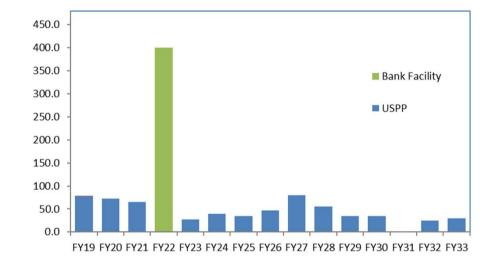


Lipton

BRITVIC PLC PRELIMINARY RESULTS 2018

A SOLID FINANCIAL PLATFORM UNDERPINNING THE STRATEGY

- £623m of USPP debt (at contracted rates)
- ▶ £120m of new notes in June 2018, repayable 2028 to 2033
- Notes issued in GBP and EUR for fixed and floating rates
- ▶ £400m revolving credit facility in place to November 2021
- Circa £1023m total debt facilities maturing FY 2019 to FY 2033
- ▶ £77m of USPP notes maturing in FY19



PLANNING FOR A NO DEAL BREXIT

ΒRITVIČ

RISK

Customs Admin

Product Regulation

ForEx Risk

Finished Goods Tariffs

Raw Materials Tariffs



MITIGATION

- Limited change and readiness plans in place with suppliers
- UK adopting EU standards, some limited changes
- 18 month hedging policy, 90%+ covered for F19
- Majority made and consumed in market
- 30% of UK raw materials are EU sourced
- Available alternative sourcing options being pursued
- Remainder would be mitigated through revenue management
- Inventory build of full goods and relevant raw materials
- Working with suppliers on alternative transport routes

► ADRs give access to cross-border market liquidity

- Cost effective and convenient to own
- ▶ Quoted in U\$D

ADR PROGRAMME

- Dividends paid in U\$D
- ► Symbol BTVCY
- ► CUSIP 111190104
- Ratio 1ADR = 2 ORD
- ► Underlying SEDOL : BON8QD5
- ► Underlying ISIN : GB00B0N8QD54
- Depositary

: BNY MELLON



